

■ Uncompromised Focus®

Fort Washington Securities Lending Reinvestment Strategy - 4Q2024

ORGANIZATIONAL HIGHLIGHTS

Signatory of:

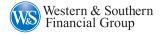








Parent company:



- ► Fortune 500® Company⁶
- Anchor investor in all Fort Washington strategies



680+ Organizations Supported⁷

\$27.4 billionCommunity Impact
Since 2008



Nearly \$80.1 million to Local Economy



\$1.2 millionDonated in 2023

WHO WE ARE

Fort Washington Investment Advisors, Inc. was founded in 1990 as the primary investment management subsidiary of The Western and Southern Life Insurance Company. An SEC-registered investment advisor, Fort Washington now manages a total of \$86.4 billion¹ as of December 31, 2024, for a variety of institutional investors and high net worth families.

Total Associates: 2 154 / Total Investment Professionals: 2 87

Mission / Our mission is to enrich our clients with proactive, strategic financial advice, decisive action, and a commitment to excellence.

Promise / We strive to always go beyond what's expected.

At a Glance







Headquarters in Cincinnati, Ohio



Investment professionals average about 22 years of experience

INVESTMENT SOLUTIONS

Fixed Income

Active Corporate Fixed Income, Core Fixed Income, Emerging Markets Debt, Strategic Income, Core Plus Fixed Income, High Yield Fixed Income, Intermediate Fixed Income, Securitized Total Return, Securities Lending Reinvestment Strategy, Short Duration Fixed Income, Securitized Opportunities, Ultra Short Duration

Public Equity

Dividend Equity, Focused Equity, Large Cap Focused Equity, Small Company Equity

Private Equity

Funds of Funds and Secondary Funds

WHY FORT WASHINGTON

- ▶ Highly experienced and cohesive investment team of 35 professionals managing \$59.8 billion in fixed income assets¹
- Ownership stability and access to capital: Fort Washington's parent company, Western & Southern Financial Group (founded in 1888), is an anchor investor in all propriety strategies
- ▶ Western & Southern is one of the most highly capitalized life insurance groups in the world⁵
- 1 Includes assets under management as of 12/31/2024, by Fort Washington of \$81.3 billion and \$5.1 billion in commitments managed by Fort Washington Capital Partners Group, a division.
- 2 As of 12/31/2024.
- 3 Registration as an investment advisor does not imply any level of skill or training.
- 4 The Equity Collective is a collaboration between 27 wealth and asset management firms dedicated to educating, empowering, and developing the next generation of diverse leaders in the industry.
- 5 Best Places to Work rankings are determined in conjunction with third party surveys of employers and employees.
- 6 Fortune and Fortune 500 are registered trademarks of Fortune Media IP Limited and are used under license. Fortune and Fortune Media IP Limited are not affiliated with, and do not endorse the products or services of Western & Southern Financial Group.
- 7 Categories of causes and needs supported in 2023 by Western & Southern's corporate foundation, associates, charitable fundraising campaigns, and community sponsorships.

FW-1077-LM-2412

GENERAL INFORMATION

Firm Inception Date: 05/16/1990

Total Assets Under Management: \$86.4 billion²

Firm-Wide Fixed Income Assets: \$59.8 billion³

STRATEGY OVERVIEW

- Prioritizes capital preservation through a disciplined and repeatable process focused on proper liquidity management
- Invests in high quality short-term securities with rigorous bottomup analysis
- Tailored to MUTB GSLS risk, return, liquidity, and compliance objectives

PHILOSOPHY

We believe capital preservation is the foundation of effective securities lending reinvestment. Through the active management of short-term, high-quality, liquid investments, stable long-term results can be achieved.

Portfolio Characteristics¹

	Portfolio
Net Yield	4.77%
Weighted Average Maturity (WAM)	10 days
Average Quality	A1/A2
Duration	0.03
Number of Issues	121

All data as of 12/31/2024.

Source: Fort Washington. ²Includes assets under management as of 12/31/2024 by Fort Washington Investment Advisors, Inc. of \$81.3 billion and \$5.1 billion in commitments managed by Fort Washington Capital Partners Group, a division. ³Fixed Income assets are managed across multiple Fort Washington portfolios; excluding cash management. Past performance is not indicative of future results. This information is supplemental to the Securities Lending Reinvestment GIPS Report.

LIQUIDITY MANAGEMENT TEAM

Jay M. Devine

Vice President, Senior Portfolio Manager

Kevin J. Wittich

Portfolio Manager, Trader

Paul A. Tomich, CFA

Vice President, Senior Portfolio Manager

William J. Block, CFA, CPA

Credit Analyst

Steven F. Garrett, CFA

Credit Analyst

John J. Goetz, CFA

Vice President, Senior Portfolio Manager

Richard A. Ellensohn

Assistant Vice President & Senior Credit Analyst

Kiran Pillai

Assistant Vice President, Senior Credit Analyst

Lennox C. Brooks, CFA

Portfolio Analyst

Jon P. Westerman, CFA

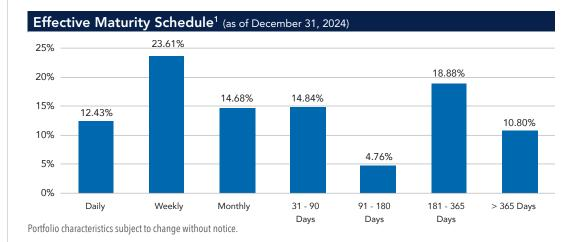
Vice President, Portfolio Manager

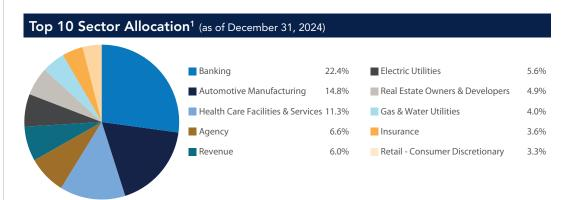
Brooks K. Wilhelm, CFA

Assistant Vice President, Assistant Portfolio Manager

Trailing Total Returns ¹ (as of December 31, 2024)							
Period	Gross of Fees	Net of Fees	Bloomberg Treasury 1-3 Month				
4Q2024	1.36%	1.35%	1.19%				
YTD	5.80%	5.76%	5.32%				
1 Year	5.80%	5.76%	5.32%				
Since Inception	4.78%	4.74%	4.33%				

Inception date: 04/01/2022. Source: Fort Washington. Past performance is not indicative of future results. This supplemental information complements the Securities Lending Reinvestment GIPS Report.





'Sources: MUTB Fund Accounting, Bloomberg PORT, Fort Washington. Portfolio characteristics are being shown as of 12/31/2024 to provide the most up-to-date information available and are subject to change without notice. Past performance is not indicative of future results. 'The representative account shown above is the Securities Lending LLC A. It is the largest account in the Securities Lending Reinvestment composite by assets. It is being used to show the typical analytics of an account in the composite. Actual account analytics may differ due to client-specific mandates, market conditions, and other factors.

SECURITIES LENDING REINVESTMENT COMPOSITE GIPS REPORT

	4Q2024	2024	2023	20221
Securities Lending Reinvestment Strategy (Gross)	1.36%	5.80%	5.62%	1.68%
Securities Lending Reinvestment Strategy (Net)	1.35%	5.76%	5.58%	1.65%
Bloomberg U.S. Treasury Bills: 1-3 Months	1.19%	5.32%	5.14%	1.52%
Securities Lending 3-Year Annual Standard Deviation ²	-	-		
Dispersion ³	-	-		
Number of Accounts	<u>≤5</u>	<u>≤5</u>	<u>≤5</u>	<u>≤5</u>
Composite Assets (\$ Millions)	\$1,530.8	\$1,530.8	\$1,468.6	\$1,226.9
Total Firm Assets (\$ Millions)	\$81,286	\$81,286	\$74,613	\$66,365

Composite inception and creation date: 04/01/2022. '2022 returns are partial-year returns, reflecting the composite inception date of 04/01/2022. 'The 3-Year annualized ex-post standard deviation is calculated using monthly gross-of-fee returns to measure the average deviations of returns from its mean. 'Dispersion is not calculated for years in which the composite contains five portfolios or less. Dispersion is calculated as the equal weighted standard deviation of gross-of-fee returns for those portfolios or long in the other period. Past periormane is not indicative of future results. The benchmark for this composite is the Bloomberg U.S. Treasury Bills: 1-3 Months Index. This benchmark covers the 1-3 months component of the U.S. Treasury Bills Index. The Bloomberg U.S. Treasury Bills index. The Bloomberg U.S. Treasury Bills index in the months. The index serves as a benchmark for short-term, risk-free U.S. government debt. Fort Washington's Securities Lending Reinvestment Strategy seeks to preserve capital and provide ample liquidity while generating returns commensurate with a low risk strategy. This objective seeks to assure that the cash generated from securities lending activity is invested in a timely manner in a diversified portfolio of investment grade securities. Typical securities unliked power ment bonds, comported bonds, commercial paper, municipal bonds, and asset-backed securities. Typical securities unliked in this composite. The fee for the Securities Lending Reinvestment Strategy is 0.05% for all separately managed accounts. Cash is maintained, within each separately managed accounts. Cash is maintained, within each separately managed accounts contained and described do not represent all of the securities purchased, of, or recommended. Returns are presented gross and net of management fees and include the reinvestment of all income. Gross returns will be reduced by investment advisory fees and other expenses that may be incurred in the management of the account. Net of fee performance was ca

RISK DISCLOSURE

The Fort Washington Securities Lending Reinvestment Strategy involves exposure to certain risks, including cash collateral investment risk (i.e., risk that cash collateral investments, whether in cash collateral funds or otherwise, may not achieve their investment objectives, including suffering realized or unrealized loss due to investment performance), "gap" risk (i.e., risk that the return on cash collateral investments is insufficient to pay the rebate fees the lending fund or lending account has committed to pay to borrowers), liquidity risk (i.e., risk that the cash collateral is invested, directly or through the cash collateral funds, in securities and other instruments that are less liquid than the lending fund or lending account, which could limit the liquidity available to the lending fund or lending account for ordinary course transactions), operational risk (i.e., risk of losses resulting from problems in the settlement and accounting process), foreign exchange risk (i.e., risk of a shortfall at default when a cash collateral investment is denominated in a currency other than the currency of the assets being loaned due to movements in foreign exchange rates), and credit, legal, counterparty and market risks. At any particular point in time, investments in the cash collateral funds could comprise a material portion of a lending fund's assets. These materials are being provided for informational purposes only and are not intended to constitute tax, legal or accounting advice. You should consult your own advisers on such matters. Additional information is available on request. Information contained herein is believed to be reliable but Fort Washington's own opinions. There can be no assurance that the investment objectives of any strategy referred to herein will be achieved. An investment in any strategy referred to herein involves a high degree of risk, including the risk that the entire amount invested may be lost.

©2025 Fort Washington Investment Advisors, Inc.



contactus@fortwashington.com



A member of Western & Southern Financial Group

■ Uncompromised Focus®